# **UniFlo** Smart Gas meter



# **Application**

This highly advanced Smart Gas Meter is characterized by a high level of functionality, low power consumption, excellent reliability and high flexibility for customized solutions. It offers all the features of a true smart meter and fulfils the SMETS2 V3 requirements.

#### Main Features

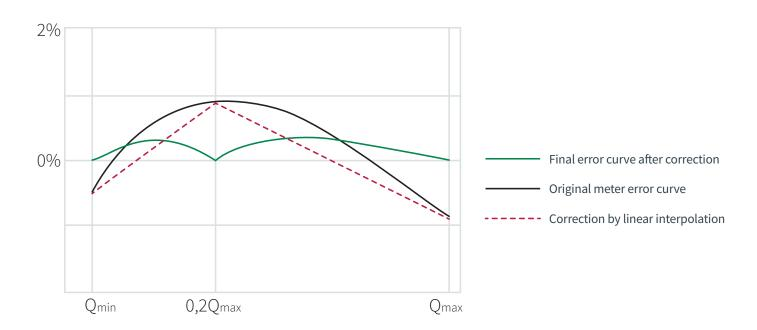
- Reliable and tamper safe optical detection of measuring unit with "Gray-Code"
- Excellent accuracy, using error curve correction
- Built-in valve for remotely closing and safe opening of gas flow
- Calculated battery lifetime of min. 15 years
- Backlight display, with menu function
- Optical interface (IEC 62056-21) for local maintenance (disabled while in the field)
- ATEX approved for zone 0/1

#### **Smart Functionalities**

- Secure AMR, using AES & ECC encryption
- Datalogging of readings, alarms and events
- Integrated ZigBee radio, 2.4GHz, Single band (G4SZV-2)
- Integrated ZigBee radio, 2.4GHz/868MHz, Dual Band (G4SDZV-2)
- Communication protocol according to ZigBee Smart Energy Profile (SEP 1.4), offering full exchange ability
- Firmware Upgrade Over The Air (OTA)

#### Error curve correction

The initial error curve of the diaphragm gas-meter is introduced into the microprocessor in the index at three flows, Qmin, 0,2 Qmax and Qmax. With the High Frequency "Gray-Code" detection, flow is calculated and by linear interpolation and the error curve of measuring unit corrected.



## Time of use

The meter supports TOU with up to 4 tariffs. Energy price is depending on the time of the use. Tariff switching is performed with advanced calendar function. For each tariff, consumption will be available as m3, kWh and £.

## **Block Tariff**

When Block tariff function is activated, the price of energy will depend on the actual half-hourly consumption. Up to 4 rates are supported.

## Credit Prepayment

The meter can be switched between Credit mode and Prepayment mode. Switching may be performed immediately or at a predefined time. In prepayment mode the meter supports Emergency Credit, Credit from Head End system and local Credit by the input of UTRN code.

## Logs

The G4SZV-2 electronic index has an auto diagnostic system, monitoring the conditions of the meter: Alarm Logs and Alerts. All Logs and Alerts are according to SMEST2 GBCS specification.

#### Index

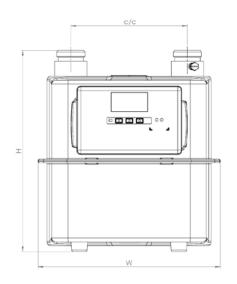
To activate the main menu ( ) press the C button. To scroll through the menus and select/acknowledge ( ), activate the arrows displayed at the bottom of the display ( ) by pressing either the A, B or C button, depending on the options available.

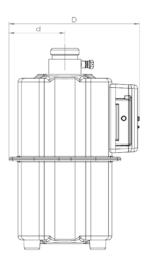


Symbols shown at the top of the display when either volume or balance screen is displayed.

Symbol	Meaning	Required action	
$\triangle$	Alarm	Go to the menu, select Alarms + Actual alarms, and you will see the alarm	
<u>∷∵:</u> o	Valve open	No action	
<b>: ∕</b> ∕ ∶ B	Valve busy (opening or closing)	Observe if the gas is disabled	
<b>∄</b> s	Valve shut	When the valve is closed, gas is disabled. Contact gas utility, and press the button when the meter requires it	
	Low battery	The battery must be exchanged within 30 days	
EC	Emergency Credit Available	Use Menu to accept Emergency Credit to avoid disconnection	
EC	Emergency Credit IN USE	Emergency Credit is being used	
LC	Low Credit	Top up to avoid incurring Debt or being cut off	
ND	Non-Disconnect	The meter is OUT OF CREDIT, and would have disconnected but will remain on supply, because of the Non-Disconnect period	
	Message waiting (from Utility)	Go to Menu + Message, and scroll through the incoming messages.  Acknowledge with	
ııll	Paired to Communication Hub	All OK. If the symbol is not present, there is no connection to the HAN. The symbol is dynamic and will indicate signal strength, just like a mobile phone	
i	Information waiting (from gas meter)	Go to Menu + Information, and scroll through the incoming information. Acknowledge by pressing the button below the i symbol	
₽D	Firmware download in progress	No action	

## **Dimensions**





## **Specifications**

Model	Q <sub>max</sub> m³/h	Q <sub>min</sub> m³/h	P <sub>max1)</sub> bar	ΔP <sub>1)</sub> mbar	V <sub>eye</sub> dm³
UniFlo G4	6	0.04	0,5	1.6	1.2

1) Air at Qmax

## **Battery Lifetime**

Min. 15 years of normal operation

## Temperature Range

Tamb: -25...+55°C Tgas: -25...+55°C

Tstor:-30...+60°C RH:<93%, condensing

## Display

Graphical display, fixed, 8 digits Resolution:

3 decimals

### **Enclosure**

IP 54

## Conformity with

**OIML - R137** 

EN1359:1998 + A1:2006

SMETS2(UK)

# **Approvals**

MID DK-0200-MI002-013

CPA NCSC-1433053936-3007

ATEX (Ex) II 1/2G Ex ia/ib IIB T3

EPS 19 ATEX 1 124 X